Class of 2026 Junior Parent Night



Agenda

- Introductions
- Graduation Requirements
- Academic Support
- Student Success
- College and Career
- Junior Year Calendar
- Empowering Student Development

Prayer





Your Partners

Vincent Bello

Assistant Principal

Rosaly Lugaro

Director of School Counseling & College and Career

Diana Tompkins

Director of Academic Support

Mary Pryor

Director of Student Success

Jennifer Doig, School Counselor
Anita Gros, School Counselor
Tom Laegeler, School Counselor
Ainsley Robertson, School Counselor

Kristy Belden, Assoc. Athletic Director
Jen Etscorn, Assoc. Dir. of College Outreach
Eric Hennes, College & Career Counselor
Gracie Mazanec, College/Career Specialist
Kim Straw, College & Career Counselor



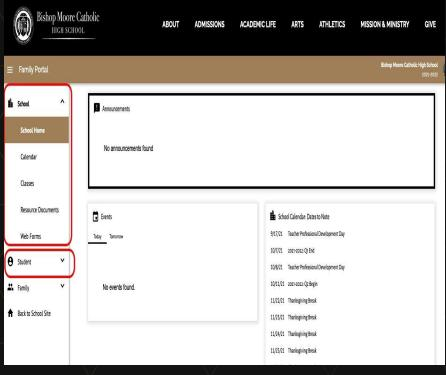
Graduation Requirements

4
4
4
3
3
2
1
1
6
28

- 28 credits
- 2.0 GPA
- 100 service hours (25/yr for transfer students) due
 March 1, 2026



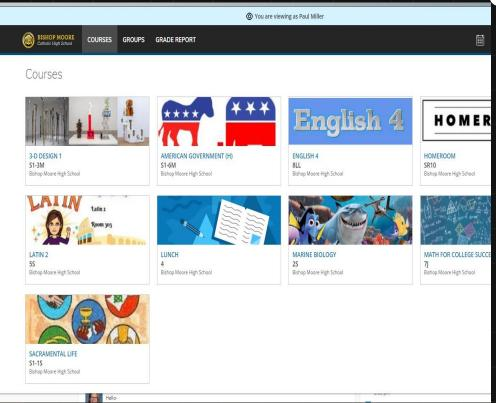
FACTS/RenWeb



- Under "School"
 - Quarter Dates
 - Resource Docs
 - Web Forms
 - Hornet Service Hrs
- Under "Student"
 - Grades
 - Attendance
 - Schedule



Schoology



- Assignments
- Class updates
- Group updates
- Student messaging



Student Success Center

(Campus-wide support for all students)

Mary Pryor, Director

Theresa DePrinzio, Student Success Coach

Mark Fortier, Student Success Coach

- Dorsey Hall Open all 3 lunches
- M/T/Th/F (7:00 3:30)
- Wednesday (7:00 2:30)
- Student Tutoring Teacher/Peer tutoring
- Student Coaching Goal Setting, Time Mgmt, Test Taking
- Student Mentoring Self Advocates- Behavior Attendance

We look forward to seeing all students!



Academic Support Program

Diana Tompkins, Director of Academic Support

- Support for students with learning challenges or documented disabilities.
 - Reasonable accommodations
 - Mentorship
 - Classroom support
- Executive functioning resources and instruction
- Facilitate accommodations requests (standardized tests)



College & Career

Things for Juniors to do this fall:

- 1. Do well academically.
- 2. Enhance resumes.
- 3. Prepare for SAT/ACT/CLT testing. (Goal 3 tests junior year)
 - a. March ACT School Day
 - b. Students register via ACT/SAT/CLT for other dates.
- 4. Research colleges.
 - a. Sign up for college rep visits.
 - b. Physically visit colleges.
 - c. / Update Naviance Colleges I'm Thinking About.
- 5. Explore potential careers/majors. (Naviance, service, clubs, etc.)
- **6. Read** Schoology messages, posts, and weekly communications.



College & Career

All juniors will have a School Counselor AND a College & Career Counselor starting in the Spring.

CCC Location: Loretta Hall Office Hours: 7:30-3:30 Open during lunch/9th hour.



Admission directors say:

Skills needed:

- Taking ownership
- Communication
- Reading/following directions





SUS Admissions Matrix

	No. of Assessment Control									V/L			7/1			
		SUMMER SEMESTER							FALL SEMESTER							
	NAME OF INSTITUTION	Total Enrolment	Total Undergraduate Errollment	Anticipated class size	Average or middle 50% FTIC GPA	Middle 50% Admit FTIC SAT	Middle S0% Admit FTIC ACT	Middle S0% FTIC CLI	Anticipated class size	Average or middle 50% FTIC GPA	Middle 50% Admit FTIC SAT	Middle 50% Admit FTIC AGT	Middle 50% FTIC CLT	SSAR/SPARK	Self-Reported Test Scores	Z+2 Program
	A CONCINTURAL	9,742	(2023) 8,011	348	3.47	1025	19.88		1,100 - 1,400	3.84	1120 - 1150	21 - 23	76	YES	МО	IGNITE
FAMU	AND MECHANICAL UNIVERSITY FLORIDA ATLANTIC UNIVERSITY	30,854	23,458	1,150	3.33 - 4.0	1030 – 1090	20 - 24	78 - 91	4,250	3.73 - 4.34	1090 - 1270	22 - 28	76 – 90	YES	YES	Link2FAU
ALCOHOL:	FLORIDA GULF COAST UNIVERSITY	16,230	14,243	400	3.16 - 4.21	1030 - 1160	19 – 24	54 - 68	2,400	3,80 - 4.54	1070 - 1230	21 - 26	63 – 67	NO	NO	Destination FGCU
Payrida Salari Canadi Salari Canadi Salari S	FLORIDA INTERNATIONAL UNIVERSITY	54,037	38,715	3,600	3.9 - 4.4	1090 - 1190	21 – 24	63 - 78	1,650	4.1 - 4.7	1250 – 1390	26 - 31	83 - 74	NO	NO	Connect4Success
FIU	FLORIDA POLYTECHNIC UNIVERSITY	1,618	1,569	200	3,96	1130	23	N/A	330	4.35	1160 - 1360	25 - 31	81	YES	YES	N/A
DRIBA POLY	FLORIDA STATE UNIVERSITY	43,234	32,217	2,600	4.1 – 4.5	1280 - 1360	28 - 30	84 – 86 (6 students)	3,400	4.2 - 4.6	1360 - 1470	30 - 33	92.97 (4 students)	YES	YES	Aspire Transfer Programs throug Tallahassee State College (Traditional, Elit Honors, Online
E21	NEW COLLEGE OF FLORIDA	383	361	В	3.36	1045	23	53	230	3.96	1170	24	82	YES	YES	Guaranteed Admission Prog
UCF	UNIVERSITY OF CENTRAL FLORIDA	69,316	59,547	3,400	3.91 – 4.38	1180 – 1240	24 – 26	81 – 88	4,900	4.01 - 4.55	1300 – 1420	29 - 31	92 – 100	YES	ОИ	Direct Conne
CONTRACTOR OF THE PARTY OF	UNIVERSITY OF FLORIDA	60,489	36,347	1,800	4.5 - 4.7	1240 – 1400	27 – 32	N/A too few	5,400	4.5 - 4.7	1380 – 151	0 31 - 34	N/A too fi	ew YE	yes Yes	Gator Engine © Santa F Gator Des and Constru © Santa
INF .	INIVERSITY OF NORTH FLORIDA	16,575	13,897	1,500	3.63 – 3.96	1000 - 1160	19 – 25	58 - 65	1,500	4.14 - 4.5	7 1130 – 130	00 24 - 29	71 – 8	6 YE	s NO	Transfer2
DUTH DRIDA	INVERSITY OF SOUTH FLORIDA	48,732	36,452	3,211	3,61 - 4.15	1100 - 1190	22 - 25	67 - 82	4,068	4.07 – 4.3	55 1250 – 14	00 27 – 3	1 81-5	21 Y	ES NO	FUS
6	NIVERSITY OF WEST FLORIDA	14,343	9,646	40	3.51 - 4.1	1000 - 1210	19 - 25		1,460	3.69 - 4	24 1040 – 12	140 20 - 2	27		YES NO	200

is matrix was produced by Florida International University



PCUF Admissions Matrix

PCUF							***************************************	isk beside the institution		tion is "TECT ORTIONAL"
	ADVENT HEALTH UNIVERSITY*	BARRY UNIVERSITY*	ECKERD COLLEGE*	EMBRY-RIDDLE AERONAUTICAL UNIVERSITY*	FLAGLER COLLEGE*	FLORIDA COLLEGE*		FLORIDA SOUTHERN COLLEGE*	JACKSONVILLE UNIVERSITY*	KEISER UNIVERSITY FLAGSHIP CAMPUS*
PRIVATE COLLEGES & UNIVERSITIES OF FLORIDA	www.ahu.edu	www.barrv.edu	www.eckerd.edu	daytonabeach.erau.edu	www.flaaler.edu	www.floridacollege.edu	www.fit.edu	wwwfisouthern.edu	www.ju.edu	www.keiseruniversitvedu.hesidential
LOCATION	ORLANDO, FL	MIAMI SHORES, FL	ST. PETERSBURG, FL	DAYTONA BEACH, FL	ST. AUGUSTINE, FL	TEMPLE TERRACE, FL	MELBOURNE, FL	LAKELAND, FL	JACKSONVILLE, FL	WEST PALM BEACH, FL
UNDERGRDUATE/FULL TIME ENROLLMENT	1221	2,040	1,950	7,551	2,359	591	3,500	2,721	2,698	1175
PERCENTAGE OF UNDERGRADUATES FROM FLORIDA	83%	69%	20%	28.73%	56%	0	40%	56%	48%	40%
ADMISSION DEADLINE	JULY 1	ROLLING	EARLY ACTION 11/15 THEN ROLLING	JAN 15 & ROLLING	NOV1(ED) & MARCH1(RD)	ROLLING	ROLLING	Nov 1 - ED/EA, Mar 1 - RD	MAY 1	ROLLING
MIDRANGE GPA	3.23	3.42	3.4-3.7	3.99	3.67	3.5-3.9	3.51-3.93	3.4 - 4.1 (weighted)	3.7	3.2-3.4
MIDRANGE/AVG. SAT (CR & M, MIDDLE 50%)	Test Optional	967*	1120-1290*	1250	1157	1065-1130	1150-1330	1170-1360	1220	990 TEST OPTIONAL*
MIDRANGE/AVG. ACT (CR & M, MIDDLE 50%)	Test Optional	18*	23-29*	27	29	21-24	24-30	24-30	25	19
TUITION, FEES, HOUSING AND FOOD	\$43,740	\$48,400	\$66,618	\$58,856	\$45,030	\$31,215	\$59,420	\$58,400	\$65,740	\$53,179
ACCEPT AICE? AP? IB? DUAL ENROLLMENT (DE)? ALL?	ALL	ALL	ALL	ALL	ALL	ALL	ALL	ALL	ALL	ALL
AVG NEED-BASED SCHOLARSHIP/GRANT AWARD	\$5,673	\$8,686	\$29,000	\$1,738	\$16,586	\$6,299	\$4,000	\$26,704	\$30,000	\$6,543
AVG NON-NEED-BASED SCHOLARSHIP/GRANT AWARD	\$4,967	\$13,908	\$18,000	\$14,179	\$4,049	\$5,916	\$20,000	\$23,305	\$30,000	\$11,000
TOP 3 MAJORS	NURSING	MANAGEMENT	MARINE SCIENCE	AERONAUTICAL SCIENCE	BIOLOGY	BUSINESS ADMIN.	AEROSPACE ENG.	BIOLOGY	NURSING	GOLF MGMT.
	OCCUPATIONAL THERAPY	NURSING	ANIMAL STUDIES	AEROSPACE ENG.	COASTAL ENVIRON. SCIENCE	NURSING	AERO SCI, W/ FLIGHT	NURSING	AVIATION	EXERCISE SCIENCE
	HEALTHCARE ADMIN.	PSYCHOLOGY	ENVIRONMENTAL SCIENCE	MECHANICAL ENG.	SOCIAL ENTREPRENEURSHIP	KINESIOLOGY	COMPUTER SCIENCE	BUSINESS	HEALTH SCIENCES	BUSINESS ADMIN.
	LYNN UNIVERSITY*	NOVA SOUTHEASTERN UNIVERSITY*	RINGLING COLLEGE OF ART & DESIGN*	ROLLINS COLLEGE*	SAINT LEO UNIVERSITY*	SOUTHEASTERN UNIVERSITY*	STETSON UNIVERSITY*	UNIVERSITY OF MIAMI*	THE UNIVERSITY OF TAMPA*	WARNER UNIVERSITY*
	www.lynn.edu	www.nova.edu	www.ringling.edu	www.rollins.edu	www.saintleo.edu	www.seu.edu	www.stetson.edu	www.miami.edu	www.ut.edu	www.warner.edu
LOCATION	BOCA RATON, FL	FT. LAUDERDALE, FL	SARASOTA, FL	WINTER PARK, FL	SAINT LEO, FL	LAKELAND, FL	DELAND, FL	CORAL GABLES, FL	TAMPA, FL	LAKE WALES, FL
UNDERGRDUATE/FULL TIME ENROLLMENT	2,311	7,219	1,722	2,229	2,099	2,500	2,260	12,570	9,585	894
PERCENTAGE OF UNDERGRADUATES FROM FLORIDA	31%	49%	24%	50%	65%	55%	66%	32%	20%	82%
ADMISSION DEADLINE	NOV 15EA 1, JAN 15EA 2, Rolling	NOV 1 ED/EA, FEB 1 REGULAR	ROLLING, ANIMATION JAN. 15	NOV. 15/FEB. 15	ROLLING	ROLLING	Nov. 1	NOV 1 ED/EA, JAN 6 ED2/R2	ED-NOV. 1, EA-NOV. 15, RD-MAR. 1	ROLLING
MIDRANGE GPA	3.47	3.92	3.2-3.87	3.5	3.3 (UNWEIGHTED)	3.56	3.89	3.86	3.6	3.23
MIDRANGE/AVG. SAT (CR & M, MIDDLE 50%)	1175	1090-1330	N/A	1150-1350	1120-1170*	1120	1140-1300	1360-1490	1240	960
MIDRANGE/AVG. ACT (CR & M, MIDDLE 50%)	24	24-31	N/A	24-29	20-23*	24	24-30	31-34	24.8	18
TUITION, FEES, HOUSING AND FOOD	\$56,700	\$55,540	\$73,490	\$71,690	\$44,640	\$42,530	\$75,138	\$86,406	\$49,020	\$43,797
ACCEPT AICE? AP? IB? DUAL ENROLLMENT (DE)? ALL?	ALL	ALL	ALL	ALL	ALL	ALL	ALL	ALL	ALL	ALL
AVG NEED-BASED SCHOLARSHIP/GRANT AWARD	\$6,754	\$23,514	\$7,317	\$38,231	\$1,069	\$6,408	\$44,442	\$47, 156	\$18,328	N/A
AVG NON-NEED-BASED SCHOLARSHIP/GRANT AWARD	\$18,568	\$19.064	\$10,305	\$25,462	\$14,501	£10.00F	\$29,904	\$24,895	\$13,495	\$18.880
				323,402	\$14,501	\$18,085	229,904	224,073	213,493	
TOP 3 MAJORS	INT'L. BUSINESS MGMT.	BIOLOGY	COMPUTER ANIMATION	BUSINESS	PRE-NURSING	MINISTRY	HEALTH SCIENCE	BIOLOGY	UNDECIDED	BUSINESS ADMIN.

BUSINESS

BIOLOGY

PSYCHOLOGY

NURSING

PYSCHOLOGY

BUSINESS ADMIN.

NURSING BSN

BUSINESS

FINANCE

MARKETING

AGRICULTURE

EXERCISE SCIENCE

BIOLOGY

PSYCHOLOGY

ILLUSTRATION

GAME ART

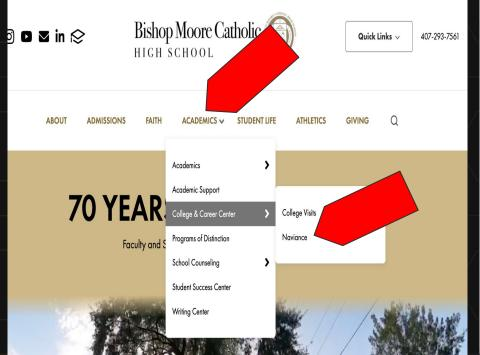
For more information, please visit our Web site: www.pcuf.net

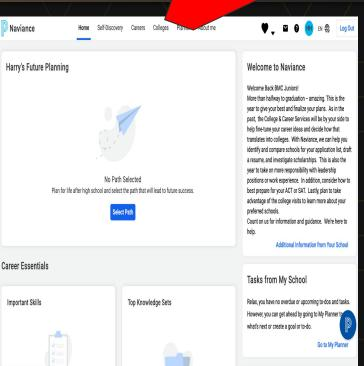
PRE-NURSING

PSYCHOLOGY

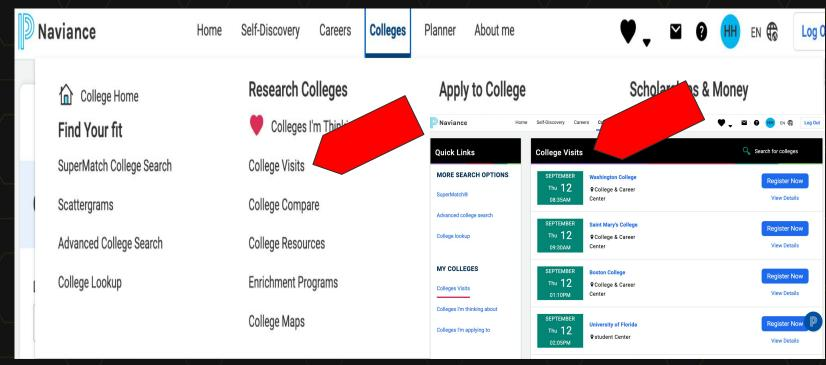


Naviance

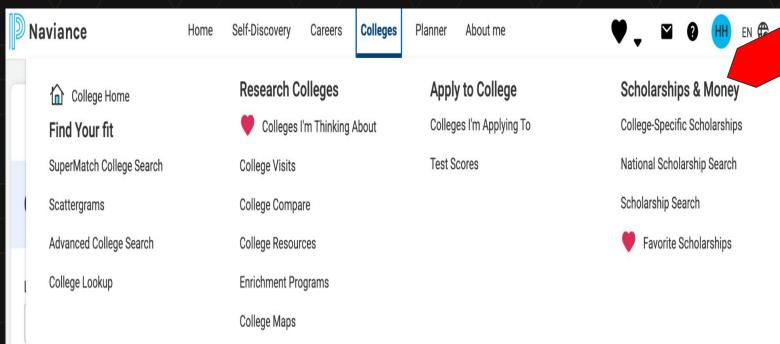














Junior Year Calendar

- Parent Coffee Chat September 27 at 8:00 am. in the Student Center
- October : PSAT
- December: Semester exams / posted grades
- January: PSAT results
- January/February: course selection meetings
- February : College Information Night
- February : College Fair
- March 11-14: ACT
- May: AP exams \$99 per test
- June: Semester exams / posted grades



Thank you for your time...
We look forward to partnering with you and your students during their junior year journey!



SUS and PCUF Matrix

